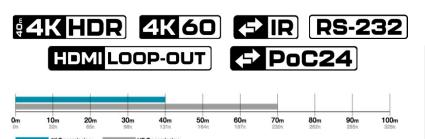


## Quick Start Guide

Thank you for purchasing this Netvio product. The quick-start-guide is designed to provide all required information to install your product successfully, ensuring correct installation standards, therefore guaranteeing performance in accordance with published features and specifications. Netvio therefore greatly appreciates your time in reviewing the provided information and following our recommended guidelines.

# EX-HT2-402-10

4K/60 HDR HDBaseT Extender over single category cable. Capable of sending the latest bandwidth heavy sources over 40m with ability to send digital ARC back to transmitter device



## Cable & Connector Guidelines

- Advertised cable distances are there for a guidance. Many factors can effect transmission distances including cable construction, quality, install standards, patch panels, faceplates and external factors such as electrical magnetic interference (EMI).
- This product is designed to run over unshielded twisted pair Cat5e/6/7 cable. Some consideration is required when installing shielded (STP) category cable ensuring all drain wires and shielding materials are correctly grounded.
- All RJ45 terminations should follow EIA/TIA-568-B terminations and not simply wired Pin 1-1, Pin 2-2. The 568-B standard involves the splitting of the green pair to pins 3 & 6.
- Maintain twists within the Cat5e/Cat6/Cat7 cores up to the point of termination.
- Maintain gradual bends when installing category cable, ensuring a minimum radius of 25mm where possible. Avoid sharp bends or twists in the cable avoiding taught or stretched cable at all times.
- When dressing the cable use moderate to low pressure, avoiding pinching of the cable jacket.
- Do not splice, join or bridge the cable at anytime, as this will undoubtedly cause transmission issues.
- Use moderate to low pressure when pulling category cable avoiding pressures in excess of 25 lbs (of force).
- Keep category cable away from sources of EMI (electrical cables, transformers, light fixtures) ensuring a minimum parallel distance of 300mm, crossing at right angles if absolutely necessary.
- Ensure cable is correctly tested, understanding that a basic continuity check may not be sufficient to identify issues or to certify cable performance.
- Always check local regulations relating to building and fire codes.

### BOX CONTENTS

- Netvio HDBaseT TX & RX Device.
- 2x Wall mount brackets
- 2x Infrared receiver (capture) cables
- 2x Infrared emitter (sender) cables
- 2x 3-way screw termination connectors
- 1x Compatible plug-in PSU

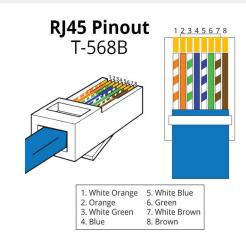
#### WARRANTY INFORMATION

- 2-Year standard parts & labour warranty
- FREE 3-Year warranty subject to product registration.
- 5-Year & 10-Year extended warranty options available.
- Full warranty details including coverage, registration & warranty extensions available at www.netvio.co.uk

#### PRODUCT SUPPORT

Please contact your authorised Netvio reseller.

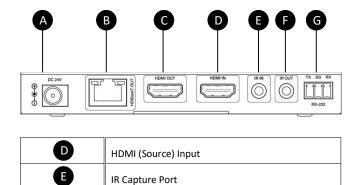
- UK/EMEA Support | +44 (0) 870 488 7001
- US Support | +833 720 0637
- Email | support@netvio.co.uk
- Live Chat | www.netvio.co.uk



### **Transmitter Overview**

1		2
Power	NETVIO	SERVICE
<u> </u>		

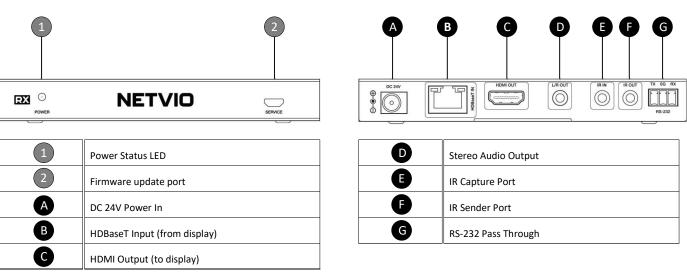
1	Power Status LED
2	Firmware update port
A	DC 24V Power In
B	HDBaseT Output (from source)
C	HDMI (Loop Out)



**IR Sender Port** 

**RS-232** Pass Through

Receiver	Overview

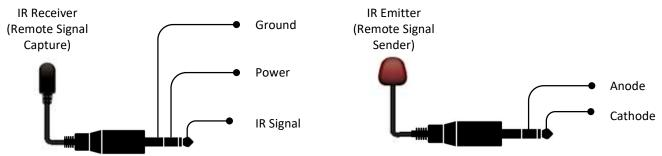


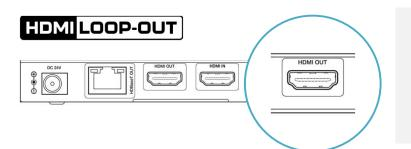
F

G

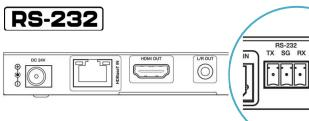
### **IR Pin Outs**

Each Netvio extender kit comes complete with all required accessories to fully maximise product features and functionality. We recommend the use of Netvio approved IR accessories to ensure guaranteed performance and compatibility. In perfect conditions, IR performance is rated at 8m from display to remote control, but understanding this will vary in differing light conditions. It may be necessary to adjust both the capture, sender device positions to achieve best performance, ensuring that remote batteries are in good condition. Should IR ports require connections to a 3<sup>rd</sup> party device, the following wiring diagrams are provided to ensure successful signal transfer.



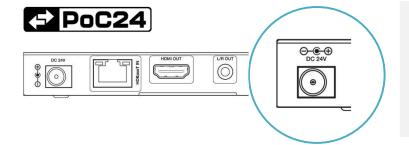


Full 18Gb HDMI loop-out to feed local monitor or connect to further Netvio device. Active fiber cables are perfect for additional long distance transmission.

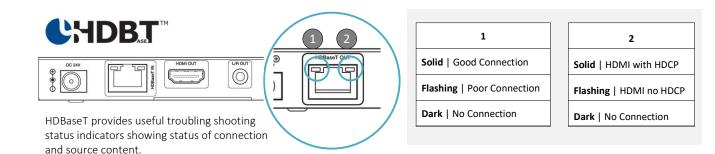


Connect TX to RX, RX to TX and SG to ground when connecting to  $3^{rd}$  party devices.

Secure hardwired bi-directional serial control between source and display. Extender kit comes complete with 3-Pin screw type connectors for ease of install.



Ability to connect a single PSU to either transmitter or receiver adding extra convenience to your install. 24V PoC is standardardised accross all Netvio HDBaseT products.



H

### **Basic Specifications**

Encoding Data Rates	HDMI 17.82 Gbp   HDBaseT 10.2Gbs   Visually lossless compression > 10.Gbs	
Video Resolutions (Max)	3840x2160 60fps HDR over 40m Cat5e/6/7 cable (1080P @ 70M)	
Max Pixel Clock	600MHz	
HDR	HDR10, HDR10+, Hybrid Log-Gamma, Dolby Vision	
HDCP	Inclusive up to 2.2	
EDID	Automatic   HDMI sink from RX to TX	
Audio Formats	LPCM 2ch, LPCM 5.1, LPCM 7.1, Dolby Digital, Dolby Digital Plus, Dolby TrueHD, DTS,	
	DTS Master, Dolby Atmos, DTS:X.	
CEC	Pass-thru subject to source and display compatibility	
Storage	-20°C / +60°C   20% - 90% RH	
Operating	0°C / 40°C   20% - 90% RH	
Power	2-Way, Bi-Directional 24v PoC power over HDBaseT. 1x PSU at either TX or RX	
Weight   Dimensions	160g  H: 20mm   W: 140mm   D: 65mm	
Regulations	CE   UKCA   FCC   RoHS	
Warranty	2-Yr Standard, 3-Yr with registration, 5-Yr & 10-Yr extended warranty available.	



Cost effective 5-yr (for 5%) and 10-yr (for 10%) extended warranties available at **WWW.netvio.co.uk/safeguard** 



Please dispose and recycle responsibly in accordance with local laws and regulations



Attempts to remove product casings could result in electrical shock. Please do not attempt to repair the device. In the event of product service requirements, please contact Netvio Ltd or an authorised reseller for service procedures. Any unauthorised attempt to repair the product or attempts to replace components with non-approved parts will invalidate the product warranty. For full warranty conditions, please visit www.netvio.co.uk



Netvio Ltd – INFOLAB21, Lancaster University, Bailrigg Road, Lancaster, LA1 4WA, UK